Diploma Project

Community Center Palata

Dunja Dunjić School Year 2019/2020

Professor: Irena Šestáková

Assistant: Ondřej Dvořak

Content's.

+ introduction	4	Wide context
	6	Diploma thesis assignment
	7	Author's declaration
	8	Methodology
+ analysis of location	6	Historical analysis
	2	Topgraphy and transport, map of limitations
	3	Street pattern
	4	Land-use
	5	Housing analysis
	6	Ecological factors
+ program analysis	2	map of community centers in prague
	3	Community centers in Czech Republic
	w	Community center in the world
+ project drawings	5	schwarzplan, situation, floor, section, elevation
	6	renderings/ambients

CZECH TECHNICAL UNIVERSITY IN PRAGUE

Faculty of Architecture International Office Thákurova 9, 166 34 Prague 6, Czech Republic e-mail: lindokri@fa.cvut.cz tel.: +420 22435 6224



1

Czech Technical University in Prague, Faculty of Architecture

ASSIGNMENT of the Diploma project

Master degree

Dunja Dunjic

Date of Birth: 12.02.1994

Academic Year / Semester: 2019/2020 SUMMER SEMESTER ()
Department Number / Name: 15118 USTAV, NAVICE & BADOVACH Diploma Project Tutor: PROF. INO ARCH. TRENA SESTAKOVA

Diploma Project Theme:

See the Application Form for DP COMMUNITY CENTER PALATA IN PRAQUES

Assignment of the Diploma Project:

1/description of the project assignment and the expected solution objective

2/description of the final result, outputs and elaboration scales

3/list of further agreed-upon parts of the project (model)

To this list further attachments can be added according if necessary.

on accasing a community other with an emphasis put on accasing aimed at seniors and other sonsitive / Affected groups virish and appointional complementary FUNCTIONS / PROGRAMME SUCH AS SENIOR OLUB, MUGIPURPOSE SPACES FOR All Meuricies, SHALL -MERIUM CAPACITY LIRRARY, CID SPACES, ETC.
THE PROJECT SHOULD ALSO PAY ATTENTION AND ESTABLISH A RESPECTFUL RELATION TO THE NEIGHBOURING INSTITUTION FOR VISUALTY IMPAIRED PALAGE
AND CHARACTERISTIC STREET A MENERAL PROCULATION OF THE MEIGHBOURINGS.

Date and Signature of the Student: 24 May 3, 3, 2020

Date and Signature of the Diploma Project Tutor:

Date and Signature of the Dean of FA CTU:

diploma seminar

Building programme may BE subject to FURTHER CARRYES over the course of the semester depending on students work progress. The programe should gentrally at least.

FOR FOYER, INTO CENTER RECEPTION, CAFE, WAITING ROOM, ETC...

WITH APPROPRIATE TOCHNICAL AND EMPLOYEE ROOMS TOILETS AND CHECKROOMS

SUFFICIENT STORAGE, POSSIBLE CUTSIDE SEATING ETC...

(2) (CO-HOUSING UNITS FOR SENIORS AND POSSIBLY OTHER AFFECTOR)

TOROUTH OF USERS + SENIOR CLUB

(SINOLU ROOM/ GROUP PERMICY/APARTMENT, STORAGE...)

(3.) COMPLEMENT ARY NURSING, HEALTHCARE AND TREMMENT EXCITIES (WIRE ROOMS, HYGEN'C FACILITES. UC)

(visiting rooms, contract rooms, equipment. etc)

(S.) GARAGE - AT LEAST 2 PARKING SPOTS FOR THE WEEDS OF THE CENTER + employee panking and user parking (ACCORDING TO CARCULATED CAPACITY)

POSSIBILITY OF OUTSIDE ACTIVITIES PACES, PATTERRE AND EXPRESSIBILITY AND BARRIER FREE OPTIONS

2) A. TEXTUAL DESCRIPTION (AS DESCRIBED IN THE INSTRUCTIONS PROVIDED ON FA EVUT WEBSITE)

B. STUATION = MACROLOGATION (1:5000)
HICROLOGATION/PARTERE 1:500/1:1000

C. GROUD FLOOR PLANS, SECTIONS, ELEVATIONS (OR SECTION-elevations)

Agreement with the processor accepting to project changes

D. Visualization (either render/prespective oranings)

E. CONSTRUCTION SOLECUE & THE BUILDING AND ARCHITERTURAL DETAIL IN A SCALE AGREED BY THE PROFESSOR BASED ON THE PROJECT AND LEVEL OF DETAIL NECESSARY - 150

3) Model 1:500 + EACH DRAWING SHOULD CONTAIN AN impression /title elock unless stated otherwise

Faculty of Architecture

International Office

Thákurova 9, 166 34 Prague 6, Czech Republic

e-mail: lindokri@fa.cvut.cz tel.: +420 22435 6224



CZECH TECHNICAL UNIVERSITY IN PRAGUE FACULTY OF ARCHITECTURE

AUTOR, DIPLOMANT: Dunja Dunjić

AUTHOR OF THE DIPLOMA WORK / DIPLOMA PROJECT

TITLE OF THE DIPLOMA WORK / DIPLOMA PROJECT (IN CZECH LANGUAGE) KOMUNITNI CENTRUM PALATA

TITLE OF THE DIPLOMA WORK / DIPLOMA PROJECT

(IN ENGLISH LANGUAGE) COMMUNITY CENTER PALATA

LANGUAGE OF THE DIPLOMA WORK / DIPLOMA PROJECT: ENGLISH

Diploma Work / Diploma Project Supervisor	Ústav: Department Irena Šestáková
Diploma Work / Diploma Project Opponent	
Key Words (Czech)	Komunitni centrum, Palata, Diploma
Annotation (Czech)	(Google translated) Hlavním cílem projektu je navázat úctyhodné souvislosti s okolním kontextem Institutu Palata i se sousední komunitou zajišťující potřebné funkce uvedené v programu diplomové práce se zvláštním zaměřením na zkoumání hranic vytvořených krajinou / topografií a veřejně-soukromým sektorem. říše sousedství Palata.
Annotation (English)	The main goal of the project is to establish a respectful connection with the surrounding context of Palata Institute as well as the neighbourhood community providing necessary functions mentioned in the diploma assignment programme with a special attention exploring the boundaries created by landscape/topography and public-private realm of Palata neighbourhood.

Author's

The Declaration I declare

that I have

elaborated the submitted diploma work / diploma project independently and that I have stated all the used information sources in coherence with the "Methodological Instruction for Ethical Preparation of University Final Works".

(The complete text of the methodological instruction is available for download on http://www.fa.cvut.cz/En)

In Prague onSignature of the Diploma Project Author

diploma seminar

CZECH TECHNICAL UNIVERSITY IN PRAGUE

Faculty of Architecture

International Office

Thákurova 9, 166 34 Prague 6, Czech Republic

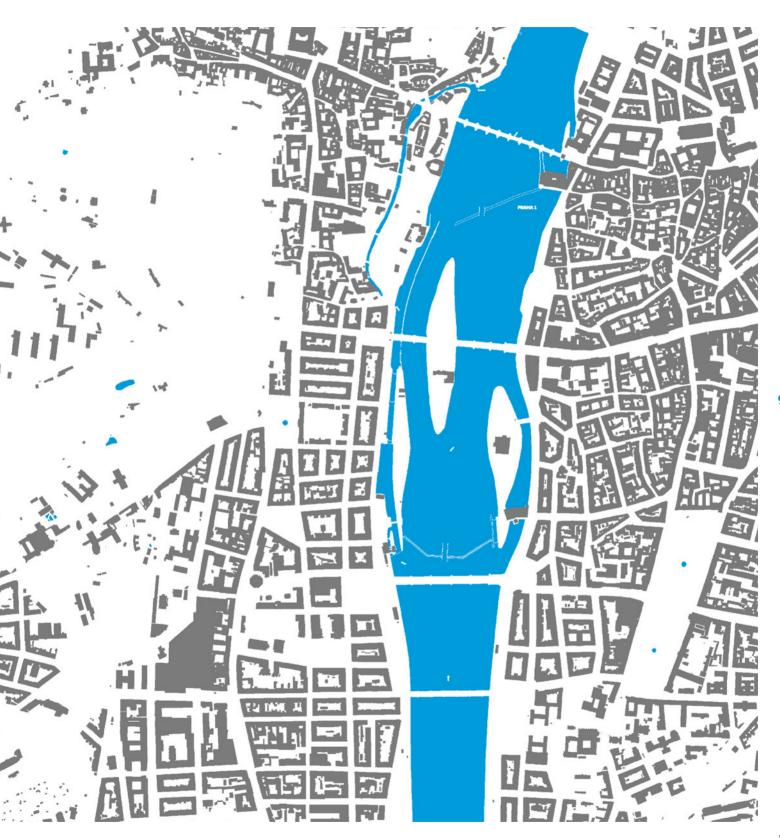
e-mail: lindokri@fa.cvut.cz tel.: +420 22435 6224



This document is an essential and obligatory part of the diploma project / portfolio / CD.



Wide context 8



Diploma thesis assignment.

500DS - diploma seminar

academic year / semester: 2019-20 / 3rd semester winter thesis supervisor: prof Ing Arch Irena Šestakova

thesis supervisor: **prof.Ing.Arch Irena Šestakova** topic of thesis: **Community Center Palata, Prague 5**





email: vbdunja@gmail. comdepending up believing. Enough around remove to barton agreed regret or it.

Too cultivated use solicitude frequently. Dashwood likewise up consider continue entrance ladyship oh. Wrong guest given

Author's declaration.

I declare that I have elaborated the submitted diploma seminar and that I have stated all information sources in accordance with the methodical instructions on ethical preparation of university final theses.

author's signature / Dunja Dunjić

Methodology.

I declare that I have elaborated the submitted diploma seminar and that I have stated all information sources in accordance with the methodical instI declare that I have elaborated the submitted diploma seminar and that I have stated all information sources in accordance with the methodical instI declare that I have elaborated the submitted diploma seminar and that I have stated all information sources in accordance with the methodical instI declare that I have elaborated the submitted diploma seminar and that I have stated all information sources in accordance with the methodical insted all information sources in accordance with the methodical instI declare that I have elaborated the submitted diploma

Description of project assignment and expected solution

The aim of the project is to create a place for everyday meetings for people of all generations living on the location-space with a cafe and a small social lounge.

Building programme

A) Entrance part of centre

- multipurpose space serving simultaneously as a foyer, info centre, reception, cafe, children's play area, exhibition space - 60 m²
- · cafe background-kitchen, storages (beverages, garbage...), staff cloakroom
- 2 counseling rooms 15-20 m²
- seminar room 30 m²
- · cloakroom for public
- · hygienic facilities for public toilets, changing table
- cleaning room
- storage
- · possibility of outdoor (seasonal) seating

Senior club

- large room with possibility of division into 2 smaller rooms 2 x 25 m²
- small room 25 m²
- office ca. 15 m²
- kitchenette
- storage

Public library -library holdings 12,000 volumes

- open stacks (shelf capacity 10,000 volumes, 2,000 on loan)
- 2 service rooms (working areas for staff) independently, or within 1 circulation desk
- internet 4 seating places positioned variously in the space
- PC with catalogue 1 seating place
- hard and soft seats min. 10 places positioned variously in the space
- office for librarians (ca. 20m2)
- entrance for library deliveries

Multipurpose hall (theatre, concert, cinema, seminar, workshop, exhibition)

- multipurpose indoor space, capacity ca.60 people seated
- technical facilities (sound, heating, ventilation, lighting)
- · dressing room of performers
- storage (furniture, properties)

Background of centre

offices

- 3 offices 15–20 m²
- storages
- archives
- hygienic facilities
- cleaning room

employees of all parts

- kitchenette
- rest room 15 m²
- locker rooms
- hygienic facilities (WC, showers)

technical background

technical infrastructure

technical background

- technical infrastructure
- workroom
- garbage
- deliveries

B) Maternity centre and kids club

- entrance locker room + WC
- pram parking
- office 18 m² + storage
- background for staff 20 m² + WC
- hygienic facilities (WC, 1 shower)
- · cleaning room, laundry store
- outdoor playground
- outdoor toy store

group babysitting (1 – 4 years)

- room 45 m² + playroom 18-24 m²
- bathroom 2 WC a 2-3 sinks, changing table
- kitchenette + storage ca 20 m²

playroom for parents with children

- 12 playroom 45 m²
 - kitchenette
 - storage
 - WC adults, WC children, changing table

workshops for children (within 1 year, 1-2, 2-4, 4-6)

- 3 4 room 18 -24 m²
- storage

C) Cohousing for seniors

housing

2 group apartment for 14-15 persons (6-7 single, 3 pairs)

- single room + hygienic facilities, kitchenette
- pair living room, bedroom + hygienic facilities, kitchenette
- common living room with kitchen and place for assistant

- pantry
- room for housework
- storage
- barrier-free WC
- cleaning room

nursing services

- 2 offices 15-20 m²
- archives
- background for personal assistants
- rental of compensatory aids
- storages (medical supplies equipment)
- hygienic facilities, cleaning room

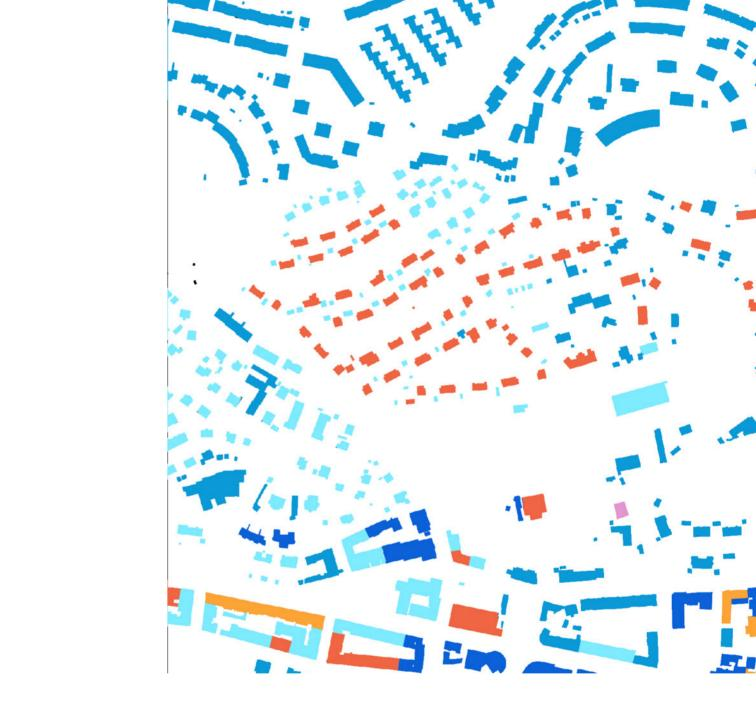
Parking

- 2 místa pro vlastní vozidla centra
- other parking according to the capacity of housing and individual parts

Outdoor spaces

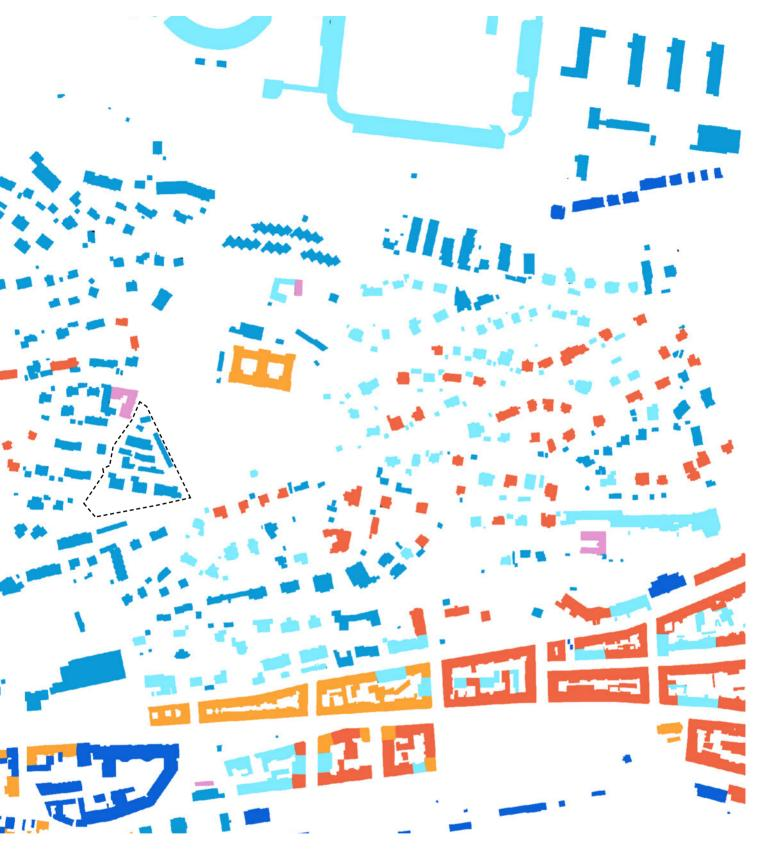
- revitalization of greenery, connection to the park of Palata Institute
- public accessibility








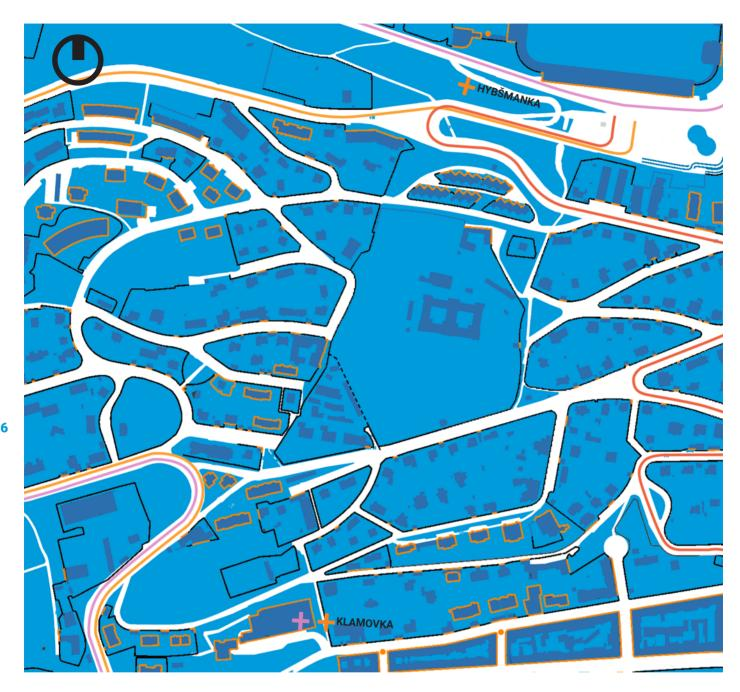
diploma seminar





diploma seminar

Street pattern / boundaries

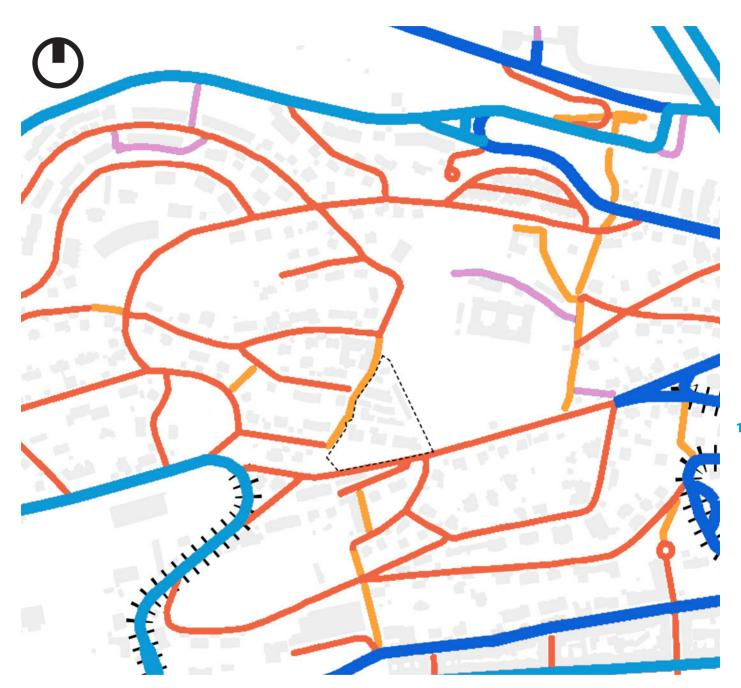




The street pattern is curved linear, following the natural shape and slope of the terrain (from north to south), The boundaries between public- the street and private are mostly defined by the fence that separates the private yard from the street. In the southern part of the settlement, where the residential buildings are located, the facade is a direct border od private and public space.

Buses are the only means of public transport that connects the settlement with different centers of the city. The nearest bus station to the parcel is Klamovka which is 510m away.

Street hierarchy.



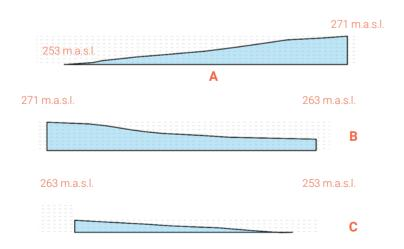
Local com.-1st class
Local com.-2nd class
Local com.-3rd class
Local com.-4thst class
Utilitarian communic.
sections with long-term
formation of columns

The arterial streets (1st and 2nd class communication) which connects different parts and centers of Prague are located on the perifery of the settlement. On the south side of the location the arterial streets create a congestion with long-term formation of columns.

The 3rd and 4th class communicatios are present for the connection, operation and maintenence of the interior of the settlement.

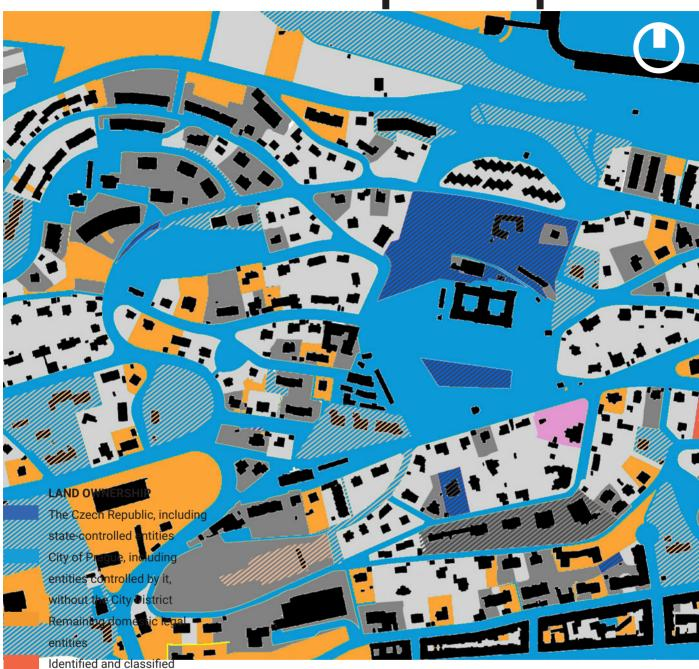
Topography.





The topography of the observed area has a sloped terrain in the south-west direction. The height difference between the highest and the lowest point of land is 17,5 meters.

Map of ownership *public-private.



foreign entities

strs

Subjects not included in other groups

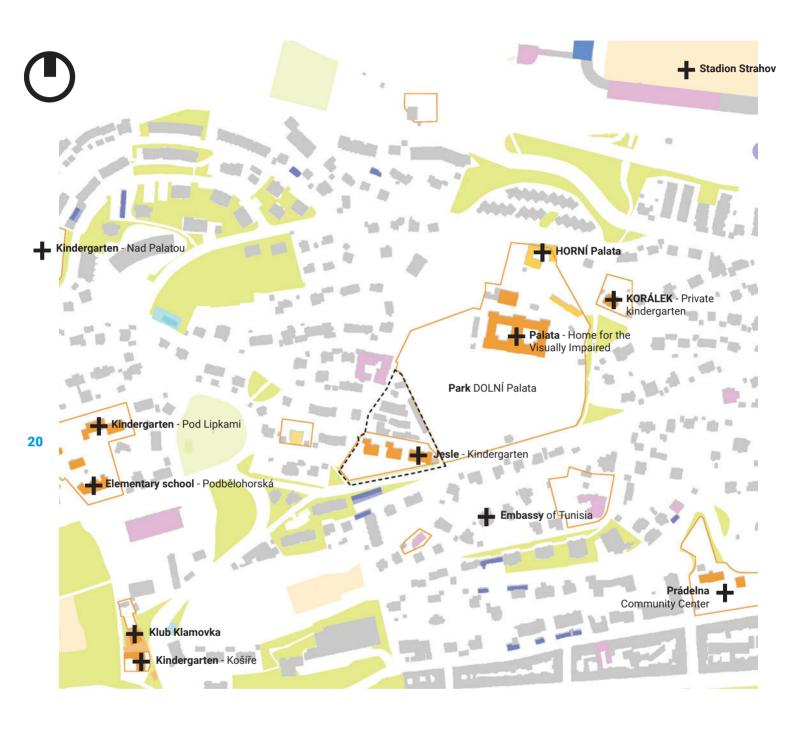
Domestic natural persons

Sharing of two or more
entities of different groups

LAND MANAGMENT

City of Prague, including entities controlled by it, without the City District

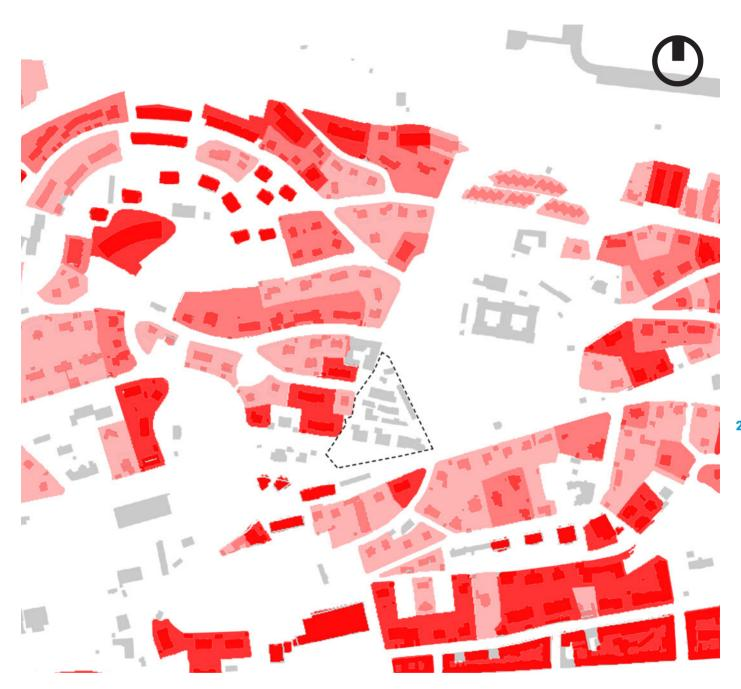
///// the Czech Republic including state-controlled entities





All the facilities are dispersed on the location with no visible centre or a square. Most dominant facilities are for educational purposes (kindergartens and schools) and sports and recreational areas, while the least dominant are commercial services. In the immediate vicinity of the location, there is the Home for the visually impaired and the Horni Palata Sanatorium which is one of the oldest psychotherapeutic centres in the Czech Republic.

Map of Housing.



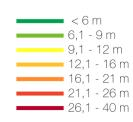
Family houses
Villas

Residential buildings

The observed location is located in the settlement where housing is the most dominant land use.

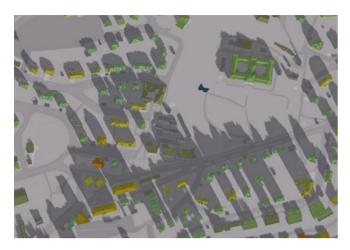
Population: around 2200 people

Freestanding family houses and villas are the most common typology in the immediate vicinity of the site. On the southern part of the area, between Holečkova, Plzenska and Vrchlickeho street blocks of residential buildings are present and some of them date from the end of 19th century. Residential building on the northwest part of the area, built in the 80s, are either free-standing buildings or stacked in a row as a small group.



Single-family housing usually has up to 3 floors (+ attic floor), and the overall height reaches from 6 to 12 meters. On the southeast part of the location where the first residential buildings are located, the number of floors grows up to 5, and the height reaches 21m meters. The residential buildings on the north-west have 5 floors with a height of 12meters (the height of the average floor lowered by one third in the 80s), and some buildings reach even 8 floors with a height of 25m.

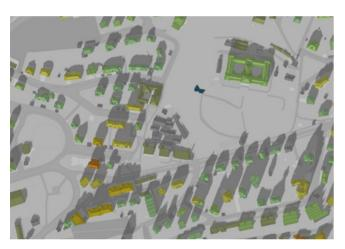
Sun/shadow analysis §



winter **9:00h**



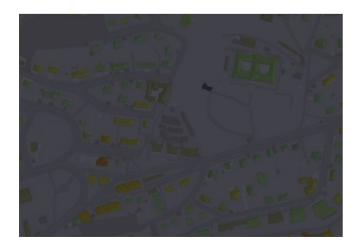
summer **9:00h**



winter 13:00h



summer **13:00h**



winter 19:00h



summer **19:00h**

Ecological factors.

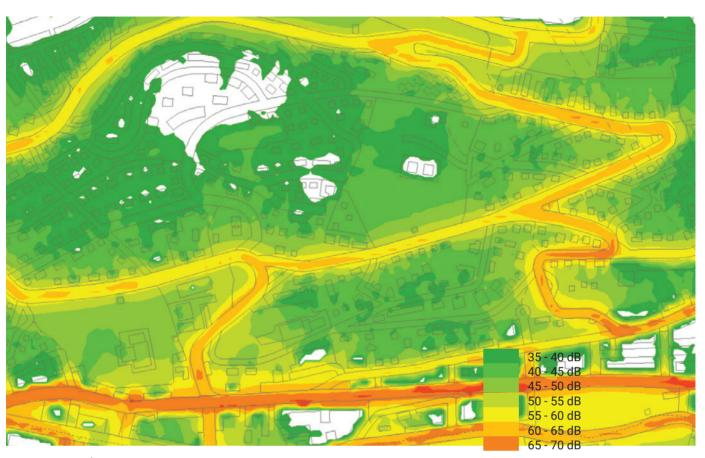


Landscape

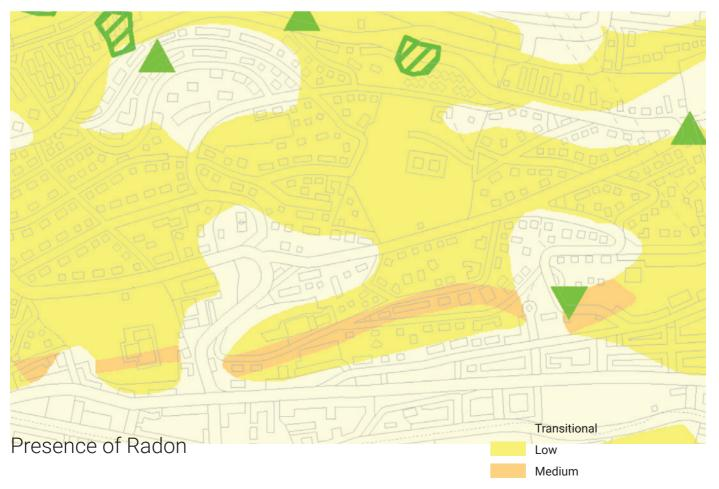
diploma seminar



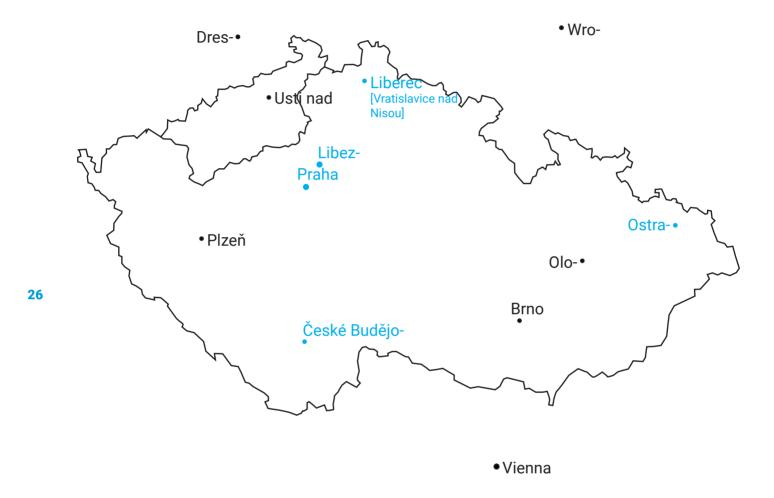
diploma seminar



Noise polution



Map of community centers in Czech Republic



The concept of a community center has been present in architecture typology in the past few centuries (first evening schools in the 19th and 20th century), however it has gained back it's popularity in the past few decades.

The community center of today aims to be inclusive of all social groups and patterns, and aims to strengthen and encourage the sense of the neighbourhood and social relationships.

In the Czech Republic, there seem to be only a few examples of community centers in recent architectural practice; we can see that all of the projects mentioned have been realized after the 2000's and as such, this concept is still being explored.

The community centers are usually funded by the local or municipal authorities, as well as European funds and are rarely privately sponsored as they don't represent a large source of profit, which may also be indicative of why they aren't present in the architectural practice more often.



Líbeznice, Komunitní centrum Dřevak

projekt: 2015 realization: 2016 author: Atelier M1 architekti adress: Na Chrupavce 973, 250 65 Líbeznice investor: Statutory city of Ostrava - city district Poruba



Praha, Černy most Komunitní centrum Plechárna

projekt: 2013-14 realization: 2014-15 author: EDIT architects adresa:

adress: Bryksova 1002/20, 198 00 Praha 14-Černý Most investor: Městská část Praha 14 & partners



Praha, Komunitní centrum sv. Prokopa

projekt: 1999-2000 realization: 2000-2001 author: Jiran Kohout architekti address: V Hůrkách 1292, 158 00 Praha 13-Stodůlky investor: Římskokatolická farnost Stodůlky



České Budějovice, **Komunitní centrum Máj**

projekt: 2012 realization: 2013-14 author: SLLA architects adress: Antonína Barcala 404, 370 05 České Budějovice investor: Statutární město České Budějovice



Ostrava, **Komunitní centrum Všichni spolu**

projekt: 2016 realization: 2017-19 author: PROJECTSTUDIO EUCZ adress: Karla Pokorného 447/52a, 708 00 Ostrava-Poruba investor: Statutory city of Ostrava - city district



Mateřská škola Nová Ruda

projekt: 2015-18 realization: 2017-18 author: Petr Stolín, Alena Mičeková adresa:Donská 1835, Vratislavice nad Nisou, Liberec, Česká republika investor: Městský obvod Liberec - Vratislavice nad Nisou

Komunitni centrum Dřevák

Líbeznice is a small village in the Central Bohemian region of the Czech Republic and according to a 2013 survey it has a population of 2000 inhabitants. The community center contains a gymnasium, football hall, club house, café, ping-pong club, music and dance hall, congress room, cinema and a lecture hall and provides activities that currently satisfy the social, recreational and cultural needs of the population.



01 / aerial view



02 / facade / night view



03 / sports hall



04 / multipurpose hall



05 / changing rooms

Komunitni centrum Máj



01 / aerial view

The new community center building is supposed to encourage and regenerate a part of the settlement in České Budějovice, which has been in need of activities that will promote inclusion of different groups of citizens. It aims to provide social care services for children and youth, a maternity care center, primary prevention centre, senior club, social housing as well as municipal police station; it also contains a recreational playground on the rooftop.



02 / frontal facade



03 / rooftop basketball field



04 / common room and corridor



05 / facade and staircase detail view

Komunitni centrum sv. Prokopa

The community center is divided in two halls: the oval body and the vertical tower host a chapel while the rectangular, more regular form hosts a community hall and complementary multipurpose spaces necessary for the activities of the users. Even though we could say the object is of a smaller scale, it has many details and manages to provide different ambients for different kinds of activities, which may be inspirational for further research.



01 / aerial view



02 / facade / night view



03 / facade / common hall and entrance view



04 / facade / night view



05 / facade / detail / window

Komunitni centrum Plechárna




01 / aerial view


Plechárna, a former industrial building, has been transformed into a community center, with focus on minimum interventions necessary for the new functions - there is an open ground floor with a café, shop, rental services and a public toilet, as well as the adaption of a large hall so it can be used for sport, educational and cultural activities. The goal of the project was to create an inclusive spaces that welcomes all age agroups - mothers with children, athletes, dog owners; It also contains a garden, skate park and other outdoors.



02 / facade / front view



03 / sports hall



04 / skate hall



05 / café & club

Komunitni centrum Všichni spolu

This example shows how a community center can focus and incorporate the exterior; it is outward oriented and the highlight is put on various outdoor recreational activities, which is especially important nowadays. It has "minimal" interior space (small longitudinal object that melts with the surroundings and the terrain) which seems to be enough for the necessary functions, mostly a multipurpose hall for various activities being held here.



01 / aerial view



02 / playground



03 / outdoor furniture



04 / outdoor furniture 2



05 / green roof

Mateřská škola 8 Nová Ruda



01 / aerial view

While this isn't a community center, Nova Ruda may be a good example due to similar topography of the location (sloped terrain). Another important aspect is how the facade communicates with the surroundings, and especially the effect it has during the winter time. The form and 3 separate units of the building and complicated relationship between the interior and the exterior make this a very interesting example that might benefit our further research.



02 / facade



03 / street facade / winter



04 / atrium



05 / interior / storage / corridor / lounge

Map of community centers in Prag



Individual research [Social media, Google Maps, Non-profit organization lists..]

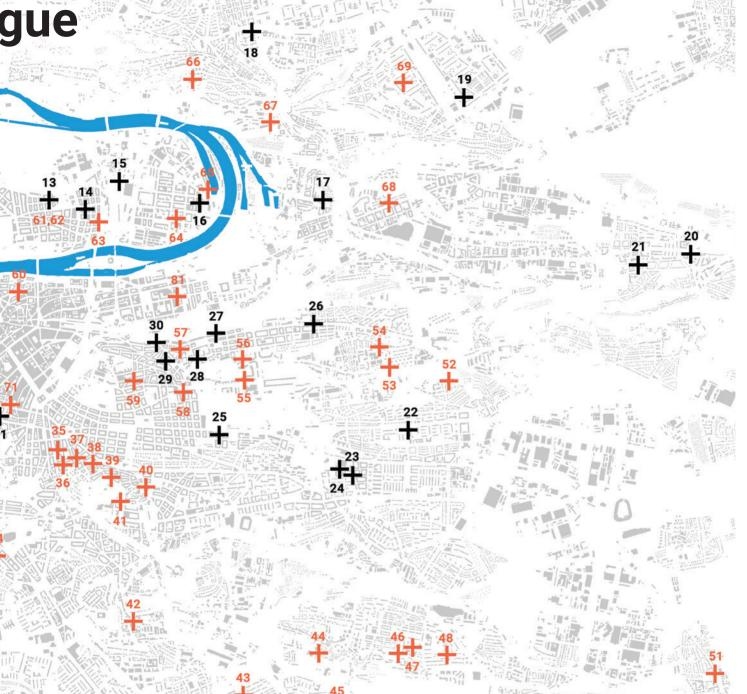
- 1 Kulturní centrum Průhon
- 2 Komunitní centrum Luka
- 3 Kulturní a rodinné centrum Barrandov
- 4 Komunitní centrum Konzerva
- 5 Spolek Hájovna
- 6 Komunitní centrum Buďánka
- 7 Komunitní centrum Prádelna
- 8 Kulturní centrum Kaštan
- **9** Komunitní centrum Nesedím, sousedím
- 10 Komunitní centrum Kampa
- 11 Kulturní centrum Klubovna
- **12** Komunitní centrum Občanská inspirace
- 13 Centrum Locika
- 14 Rodinné centrum Letná
- 15 Volnočasové centrum Holešovice
- 16 Sdílená dílna PONK
- 17 Komunitní centrum a zahrada

Kotlaska

- 18 Spolek Rosa
- **19** Kulturní a rodinné centrum Knoflík
- 20 Volnočasové centrum H55
- 21 Komunitní centrum Kardašovská
- **22** Rodinné a komunitní centrum Jablíčkov
- 23 Komunitní centrum Pravé Těď
- 24 Komunitní centrum Petrklíč
- **25** Rodinné a komunitní centrum Paleček
- 26 Kulturní centrum Vozovna
- 27 Komunitní centrum Žižkov
- **28** Rodinné a komunitní centrum Nová Trojka
- 29 Komunitní centrum Pomocná ruka
- 30 Komunitní centrum Husitská
- 31 Komunitní centrum Adventor-KOPEC
- 32 Rodinné a komunitní centrum Jahoda

List of social services on the territory of Prague as evidented on

- 33 Ústav sociálních služeb Podolská
- **34** ÚSS 4 Dům s pečovatelskou službou Marie Cibulkové
- 35 DPS Bruselská
- **36** Dům s pečovatelskou službou Záhřebská
- **37** CSS Domov pro seniory Jana Masaryka
- 38 CSS Domov pro seniory Máchova
- **39** Dům Naděje Praha Vršovice Azylový dům



- **40** Domov Vršovický zámeček
- **41** Centrum sociální a ošetřovatelské pomoci
- 42 Domov Sue Ryder
- **43** Dům seniorů Michle odlehčovací
- **44** Dům Naděje Praha Záběhlice Azylový dům
- 45 Hospic Malovická
- **46** Domov pro seniory Zahradní Město
- **47** Domov pro seniory a Domov se zvláštním režimem
- **48** Centrum sociálních služeb Praha, Azylový dům pro matky s dětmi,
- 49 Sdružení SRAZ
- **50** Toulcův dvůr přednáškové sály a kluby
- 51 DPS, masáže Dolní Měcholupy
- 52 Domov pro seniory Malešice

- 53 Ošetřovatelský dům Habrová 49
- 54 Ošetřovatelský dům Pod lipam
- **55** Základní organizace Svazu důchodců ČR
- 56 Integrační centrum Zahrada
- **57** Dům s pečovatelskou službou Roháčova
- 58 Klub Remedium
- **59** Dům s pečovatelskou službou Krásova
- 60 Klub seniorů Haštalka
- **61** Dům s pečovatelskou službou U studánky
- **62** Dům s pečovatelskou službou Kamenická
- 63 Pečovatelské centrum ředitelství
- 64 Dům pro seniory Tusarova
- **65** Přístav 7 komunitní centrum pro seniory
- 66 Dům sociálních služeb DSS II.

- **67** Dům s pečovatelskou službou Bulovka
- **68** Mateřské centrum Knoflík Školička Vysočany
- 69 Dětské centrum Paprsek
- 70 Studio Oáza
- 71 BONA chráněná textilní dílna
- 72 Komunitní centrum Louka
- **73** ÚSS 4 Dům s pečovatelskou službou Branická 43
- 74 Farní charita Stodůlky charitní šatník
- 75 Sananim
- 76 Komunitni centrum Svateho Prokopa
- **77** Prosaz, z. ú.
- 78 Středisko sociálních služeb Praha 13
- **79** Diakonie ČCE Denní stacionář Stodůlky
- **80** Centrum sociálně zdravotních služeb
- **81** Dům s pečovatelskou službou -Křižíkova

Common rooms.

Each community center has one common multipurpose room that fulfills various daily activities depending on the target group. For children the most important is a clear play and babysitting area with enough storage and furniture that can be easily removed if necessary. When they are not in use for children activities, they can be used as classrooms, conference rooms, or galleries. The size of the room depends on the community center but, from examples researched, usually varies from 20 - 40m².



01 / Komunitní centrum Paleček



02 / Rodinné a komunitní centrum Jablíčkov



03 / Kulturní a rodinné centrum Knoflík



04 / Komunitní centrum Kampa



05 / Komunitní centrum Paleček

Kitchen/ § kitchenette.



01 / aerial view

Kitchens or kitchenettes in community centers can either be mutually used by employees and users, or be separated. In case they are separated, the kitchenette is usually joined together with the employees office/lounge area and has minimal dimensions.

In cases of daycare community centers and senior clubs/housing as well as safe spaces, the kitchen may be larger in order to accomodate daily needs of it's tenants.



02 / Spolek Rosa



03 / kitchenette and employee lounge area



04 / senior community center



05 / senior care

Waiting rooms.

Waiting rooms are typical for larger community centers that cover a large number of population on the local authority level. They are also more common for rehabilitation/therapy activities and children care; they are usually in an expanded part of the corridor. In smaller scale community centers, the cafe or the kitchen space is used as a waiting room as well.



01 / aerial view



02 / playground



03 / outdoor furniture



04 / outdoor furniture 2



05 / Rodinné a komunitní centrum Jahoda

Pavement.



01 / aerial view

Although not as common, in certain cases we can see that community centers take care of the exterior space as well, usually by reconstructing the pavement (colorful patterns, repairing potentional dangerous holes, etc., softer materialization). They may also repair fences and change the urban mobiliar to be more fitting for the dominant user category (child/mom-friendly, more accesible, phone chargers, etc..)



02 / Komunitní centrum Prádelna



03 / Komunitní centrum Prádelna



04 / atrium



05 / interior / storage / corridor / lounge

Dance halls.

A few of community centers offer a dance hall (tanečni sal) that is usually rented and as such represents a source of income for the needs of the center. Also, it is common for community center to co-operate between each other and use their spaces. Sometimes the centers will rent a smaller theatre in the city as well according to their needs. As we can see on the picture 02, one common room may be used for different activities such as: dancing, ping-pong, yoga, etc. They range significantly in size and may be from 30-120m².



01 / Komunitní centrum Matky Terezy



02 / Komunitní centrum Pradelna



03 / Theatre/music hall KC Pradelna



04 / KC Vozovna



05 / KC Občanska inspirace

Classrooms.

Many community centers offer free or affordable language, technology and art courses to their users which is why they need to have classrooms that can vary in size - for groups of up to 8 people, 8-15 people, or a 15+ classroom that sometimes serves as a conference/screening room when available. They usually include only the most basic equipment and it is also common for the room to be transformer from a classroom to a common room/babysitting area/conference room. Flexibility of the furniture and removable equipment play an important role.



01 / Komunitní centrum Petrklíč



02 / Komunitní centrum Pradelna



03 / Komunitní centrum Nesedím, sousedím

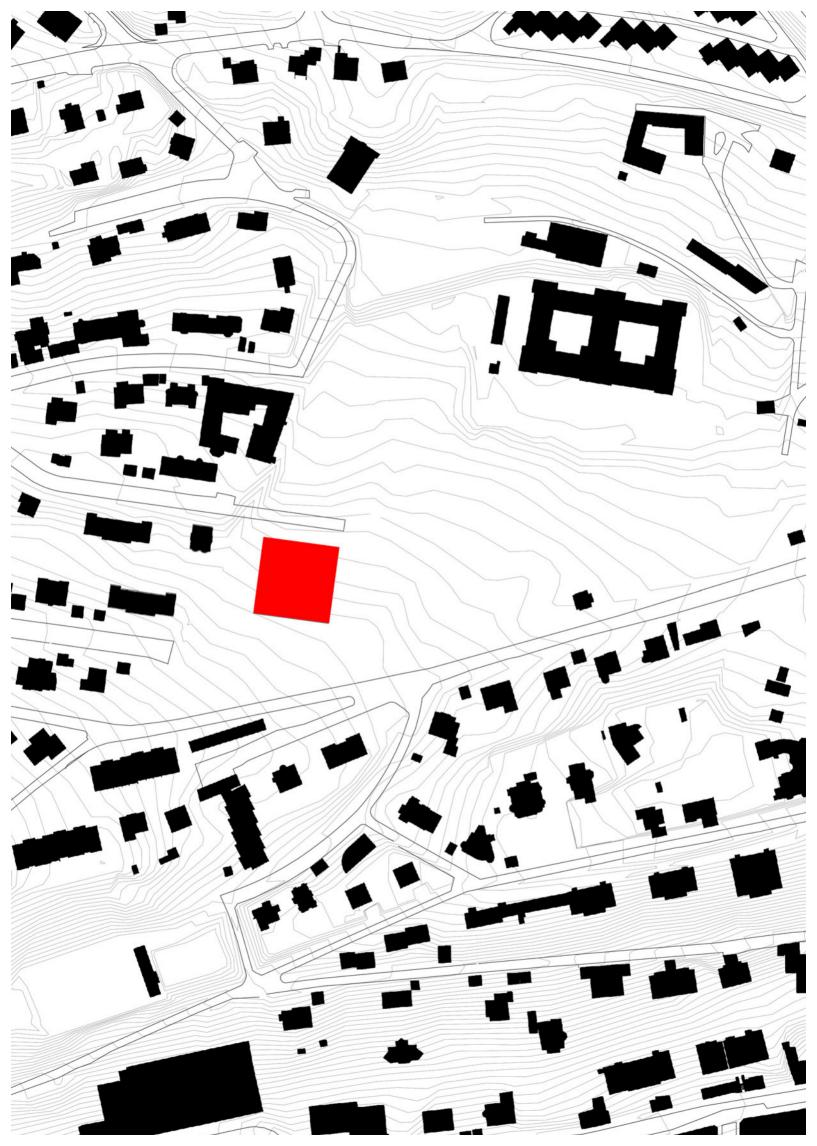


04 / Komunitní centrum Kardašovská

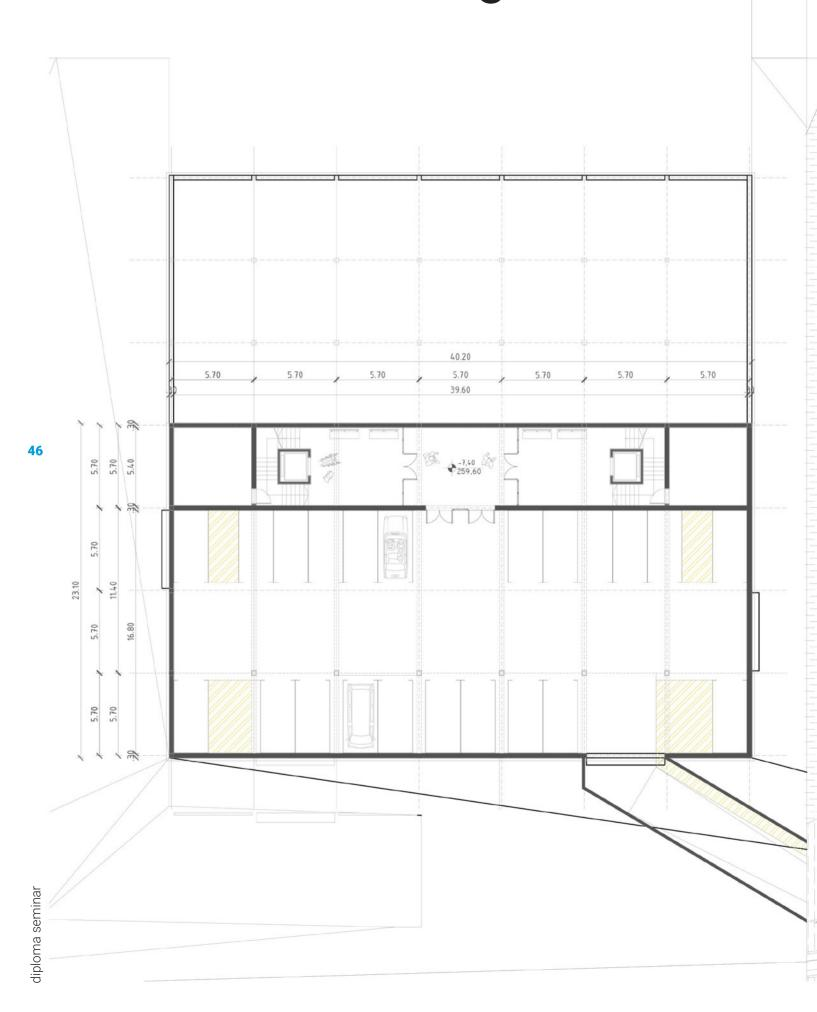


05 / Komunitní centrum Pradelna

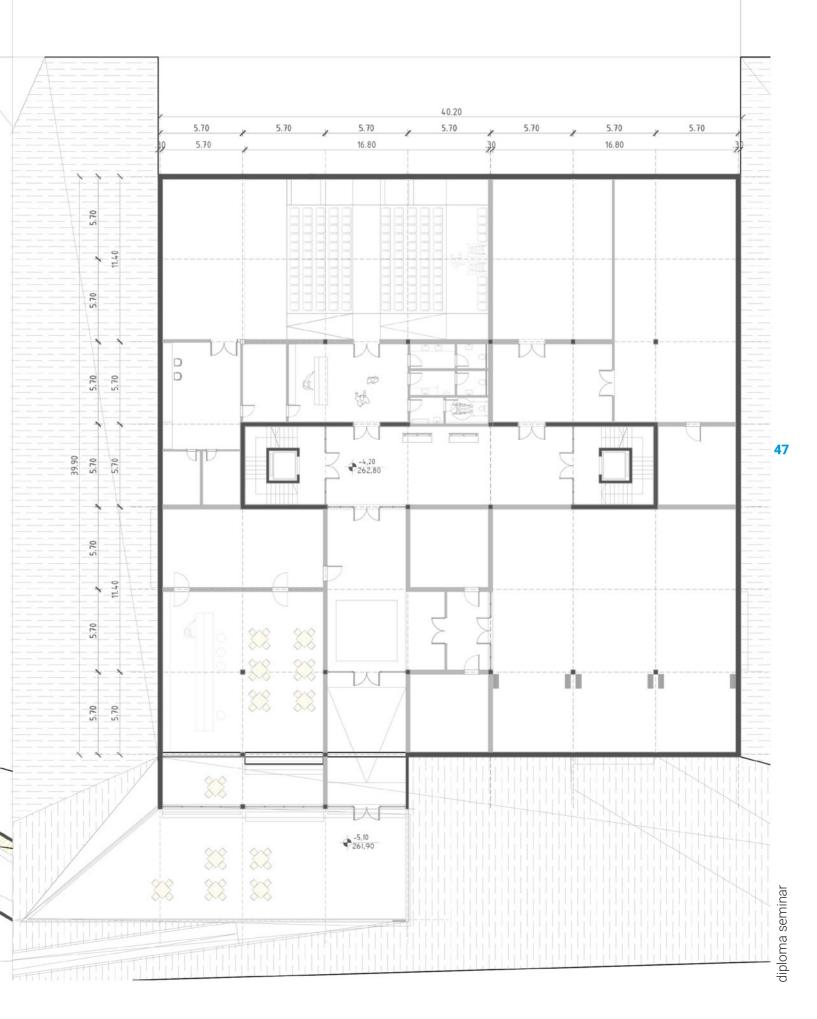
Project drawings



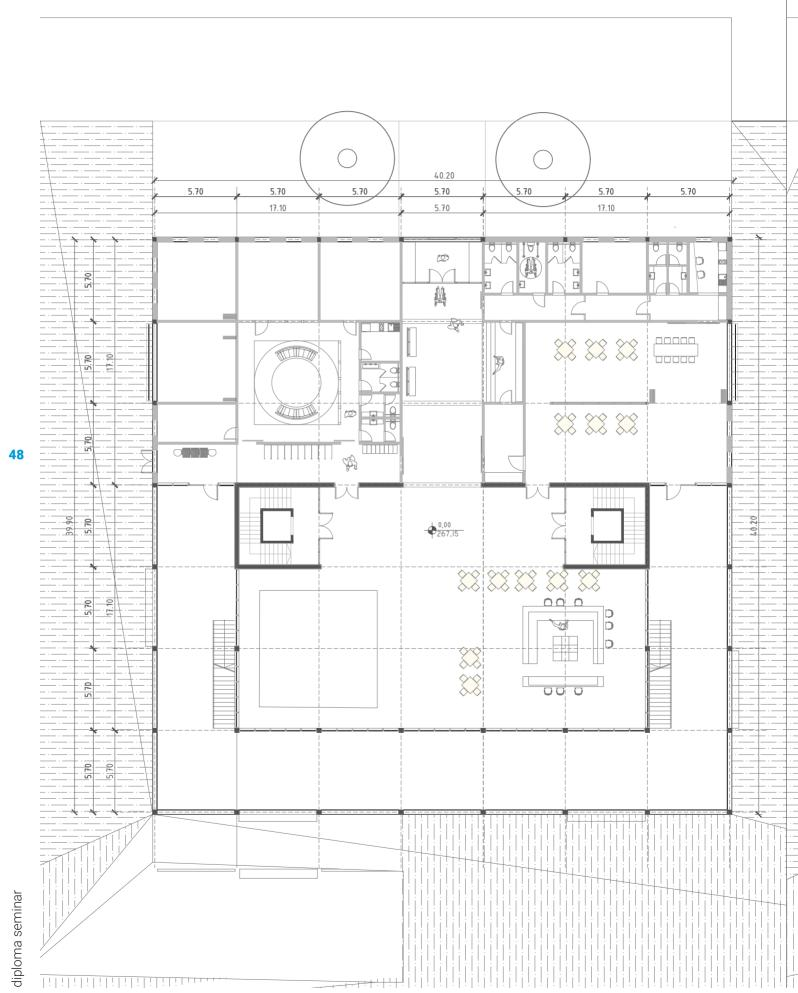
Basement -2 /Garage 1:250



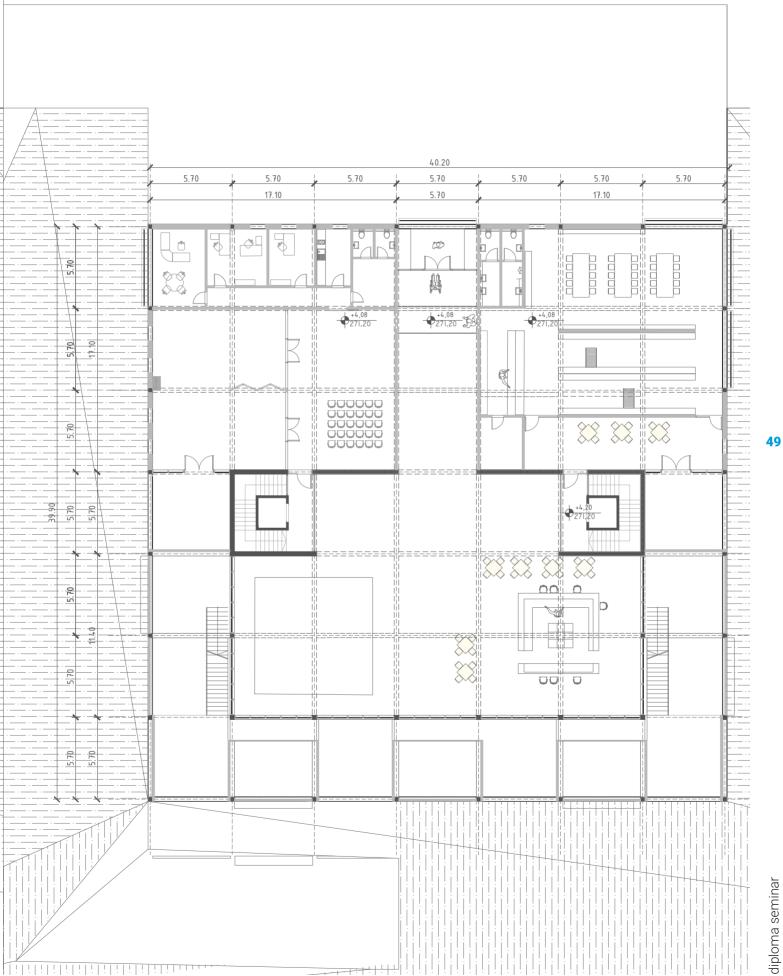
Basement -1 1:250 8

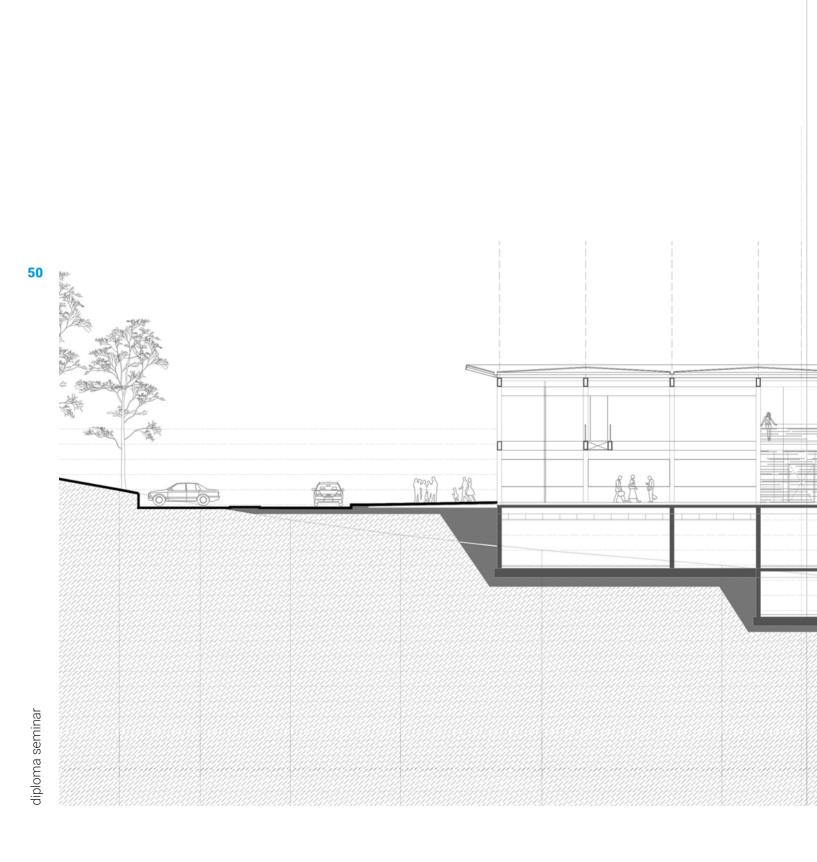


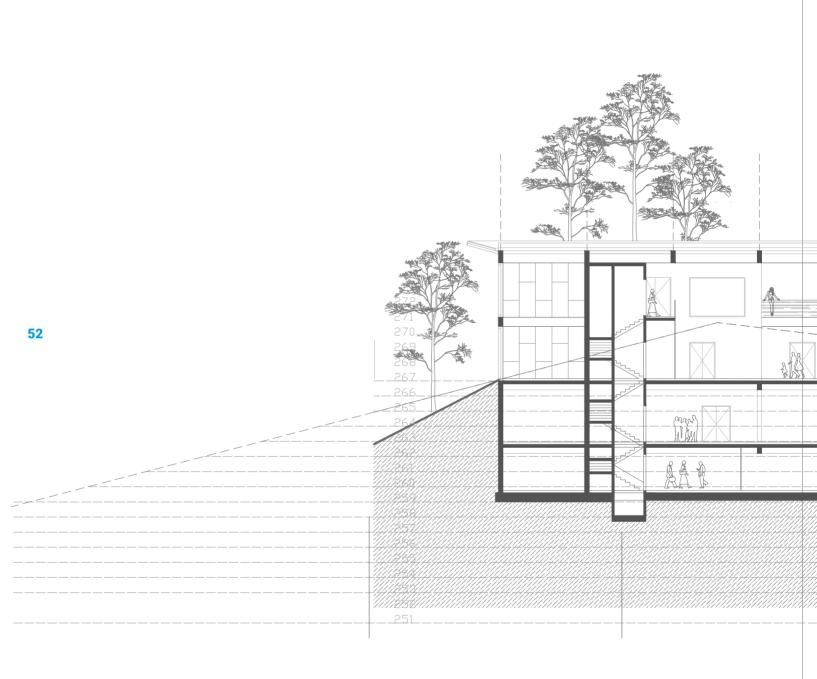
Ground Floor Plan 1:250

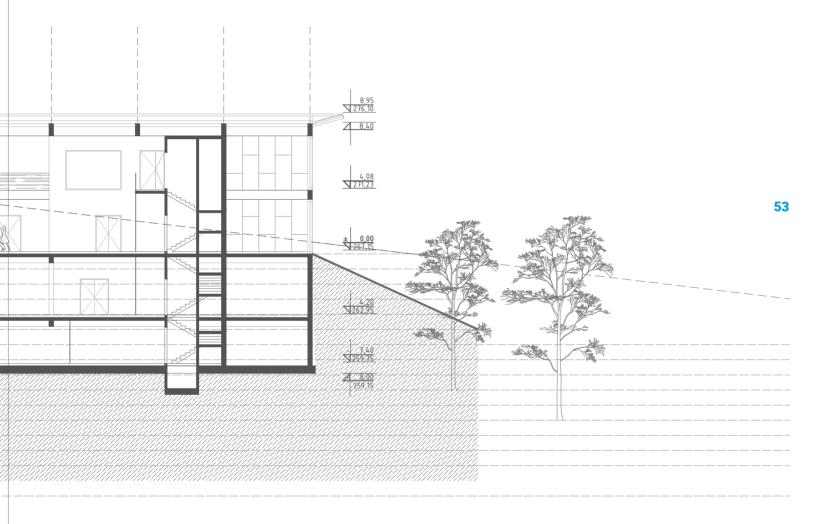


Floor Plan 1:250

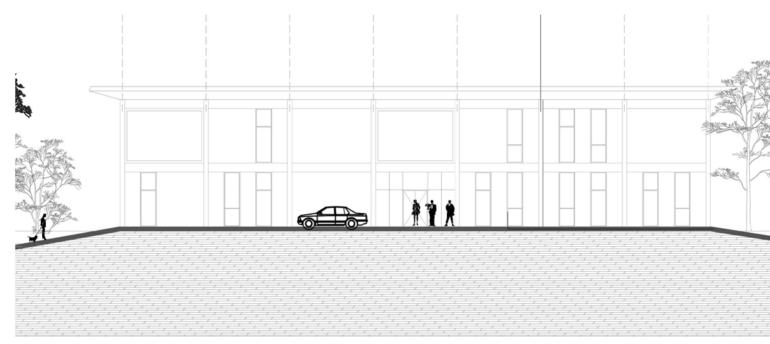


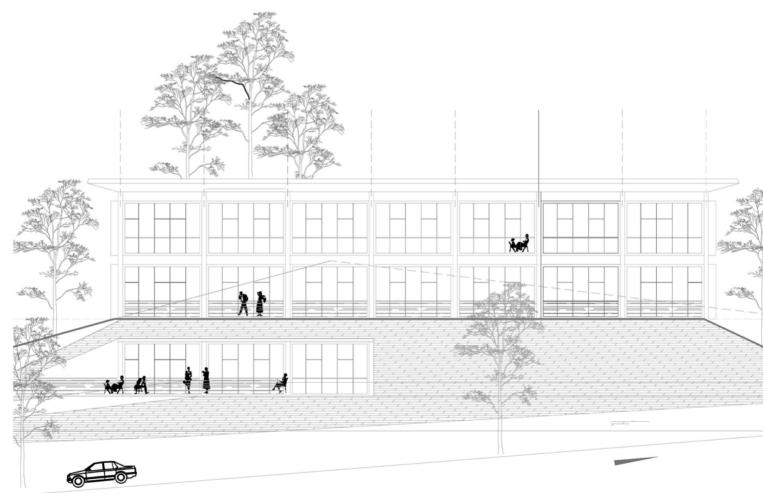




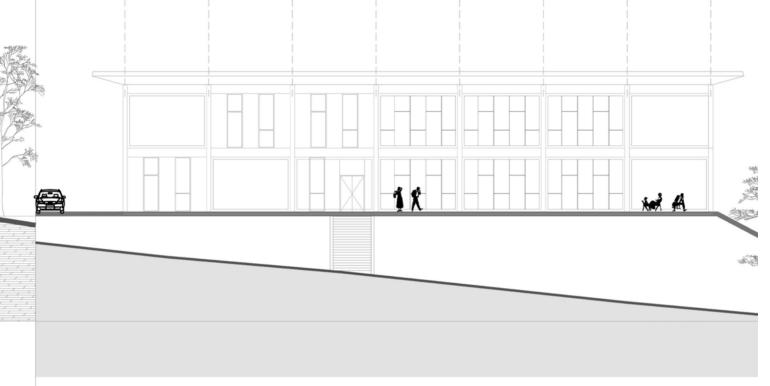


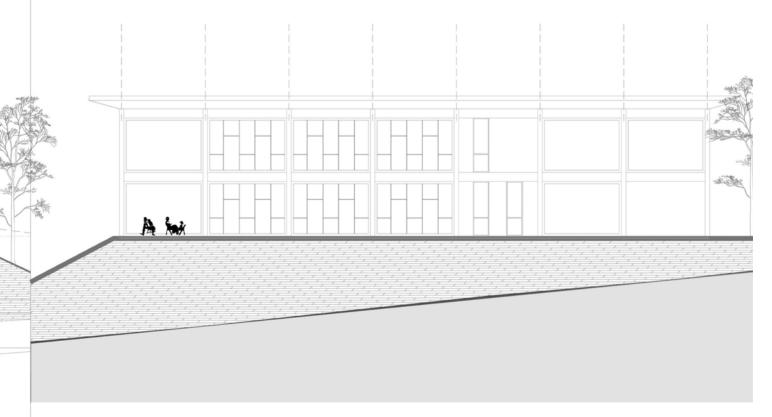
Northern and Southern facade elevations 1:250





Western and Eastern facade elevations 1:250





Conceptual /Aerial 3D View /Volumes

